MIGRATION OF THE PHYSICAL Token to luxtrust mobile USER GUIDE

STEP 1: CHECK THAT YOU HAVE YOUR LUXTRUST LOGIN DETAILS

Your LuxTrust login details are:



An User ID composed of four letters (the first two letters of your surname + the first two letters of your first name), and four digits (e.g. ABCD1234)



A Password containing six to ten alphanumeric characters, which you chose when you activated your Token

0000

If you do not have your LuxTrust login details, you can retrieve them from the LuxTrust website: https://www.luxtrust.com/en/my-luxtrust/my-account/resend-my-initial-sms-codes



The (initial) password found in the SMS sent by LuxTrust <u>is no</u> <u>longer valid</u>, as it was changed when you activated your Token. Once you've received your LuxTrust login details by SMS, you'll need to set <u>a new password</u> on the LuxTrust website: <u>https://www.luxtrust.com/</u> <u>en/my-luxtrust/password-pin-secret-image/forgotten-password</u>.

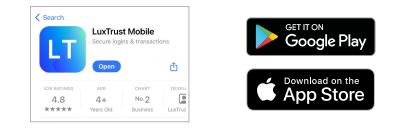
You'll need to use <u>this new password</u> to activate LuxTrust Mobile.



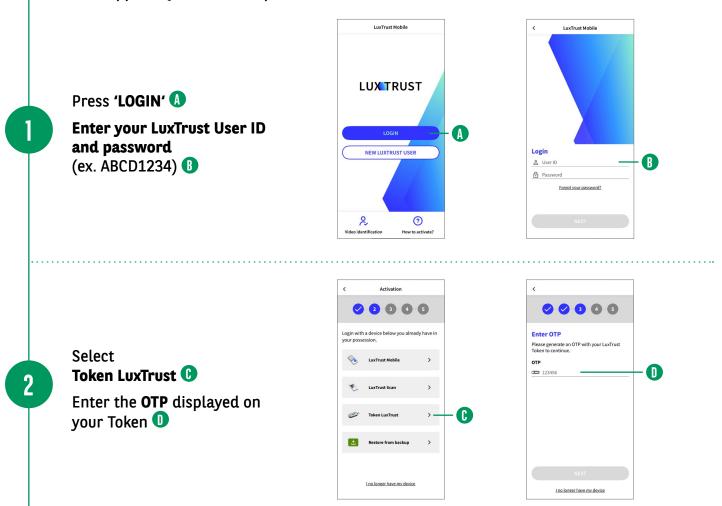
The bank for a changing world

STEP 2: INSTALL THE LUXTRUST MOBILE APP

With your LuxTrust login details at hand, download the LuxTrust Mobile app on your smartphone from the App Store or Google Play.



Start the app and follow the steps shown on the screen.



Set a **PIN** (1) (this must be 6 numbers, and will be used to unlock your LuxTrust Mobile app)

Use your biometrics 🚺 (fingerprint, facial recognition). These can be used instead of the **PIN** to unlock the LuxTrust Mobile app

| < | Activation | | | | Acti |
|---------------------------------------|---|---------------|--|------------|------|
| | | 4 5 | | | |
| Create a pincode LuxTrust App. | Define a Pincode Create a pincode to secure and unlock your LuxTrust App. O O | | | Confirm yo | |
| Please do not us using to unlock y | e the same Pinco | | | | |
| 1 | 2 | 3 | | 1 | |
| 4 | 5 | 6 | | 4 | |
| 7 | 8 | 9 | | 7 | |
| $\langle X \rangle$ | 0 | \rightarrow | | \propto | |

A

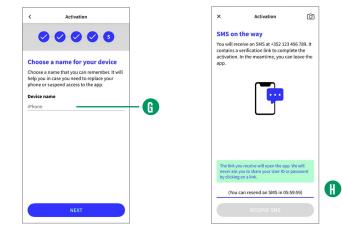
| vation | | | < |
|------------|---------------------|---|---|
| 3 | a . a | | O |
| ncode O | 00 | | Enable bio Your device sup validate your tr it? Use Face ID |
| 2 | 3 | | |
| 5 | 6 | | |
| 8 | 9 | | |
| 0 | | Ð | |

0

| < | |
|---|---|
| | 3 - 4 - 5 |
| Enable biometr | ics |
| Your device supports I validate your transact it? | ace ID. You can use it to ions. Would you like to enal |
| Use Face ID | • |
| | |
| | |
| | |

Enter the name of your device **(**

You will receive a text within 6 hours. Click on the link contained in the text to complete the activation 🕕



Activation successful



YOUR LUXTRUST APP IS READY TO BE USED!

3

4

5

VIEW OUR BRANCH OPENING HOURS



bgl.lu/en/branches

CONTACT US



(+352) 42 42-2500





FOLLOW US



BGL BNP PARIBAS 50, avenue J.F. Kennedy, L-2951 Luxembourg

R.C.S. Luxembourg : B 6481

June 2024 Marketing Communication



The bank for a changing world